



Advanced Internet and IoT Technologies

- Introduction to the Internet of Things -

Prof. Dr. Thomas Schmidt

http://inet.haw-hamburg.de | t.schmidt@haw-hamburg.de



Agenda

- The Internet of Things
 - Motivation and Use Cases
- (b) IoT on Wireless Link Layers
- Pin the Internet of Things



What is the Internet of Things?

A system in which objects in the physical world can be connected to the Internet by sensors and actuators (coined 1999 by Kevin Ashton) Key aspects:

- -E2E communication via Internet standards
- Machine-to-machine communication
- Embedded devices, often constrained and on battery
- -Typically without user interface
- Very large multiplicities, w/o manual maintenance





Industrial Automation






Industrial Automation













Connected Vehicles



Smart Homes









nest COOLING 755



Smart Homes

eHealth





Micro- & Nano Satellites



Connected Vehicles





Smart Homes





eHealth

























































HAW HAMBURG

Smart DOM Hamburg
































Embedded Controllers

Wireless Networking IPv4 Uplink to the Cloud



Distributed local intelligence

Embedded Controllers

Wireless Networking IPv4 Uplink to the Cloud



Distributed local intelligence

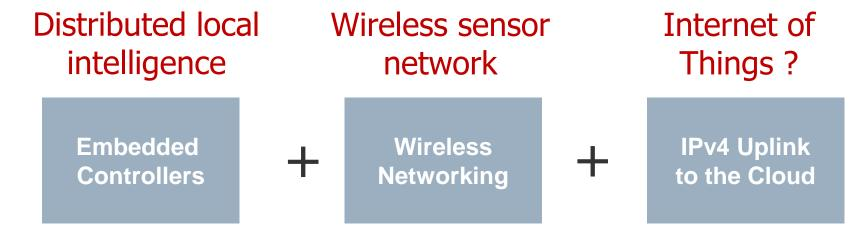
Embedded Controllers

Wireless sensor network

Wireless Networking

IPv4 Uplink to the Cloud



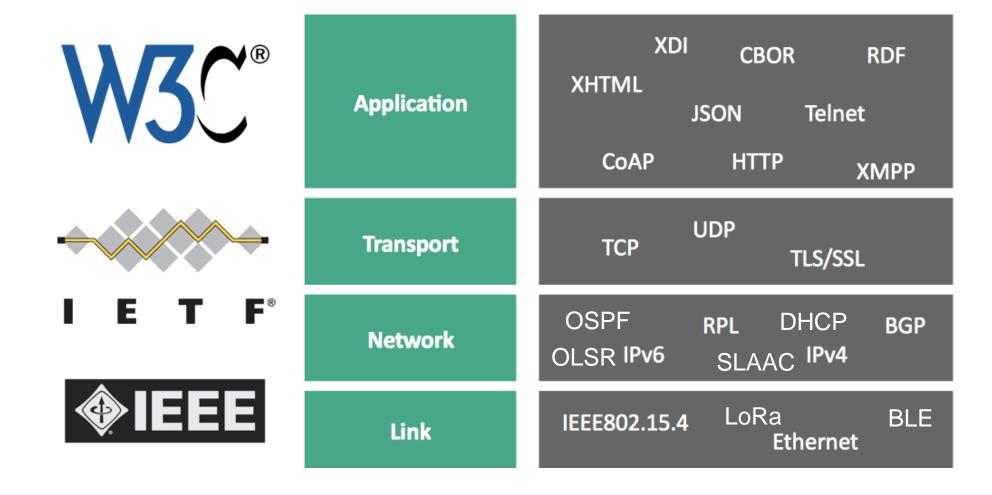




This is not yet an Internet of Things!



No Internet without Open Speech and Open Standards





Distributed local intelligence

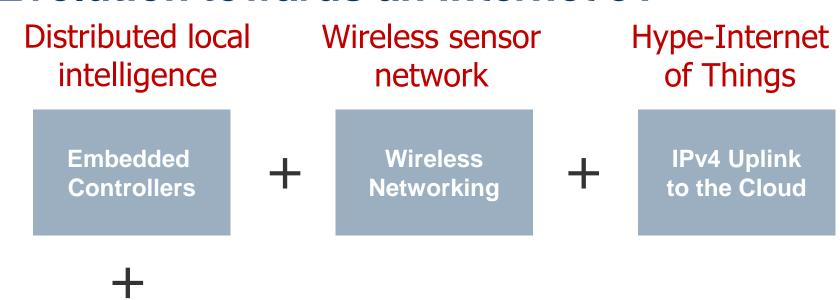
Wireless sensor network

Hype-Internet of Things

Hype-Internet of Things

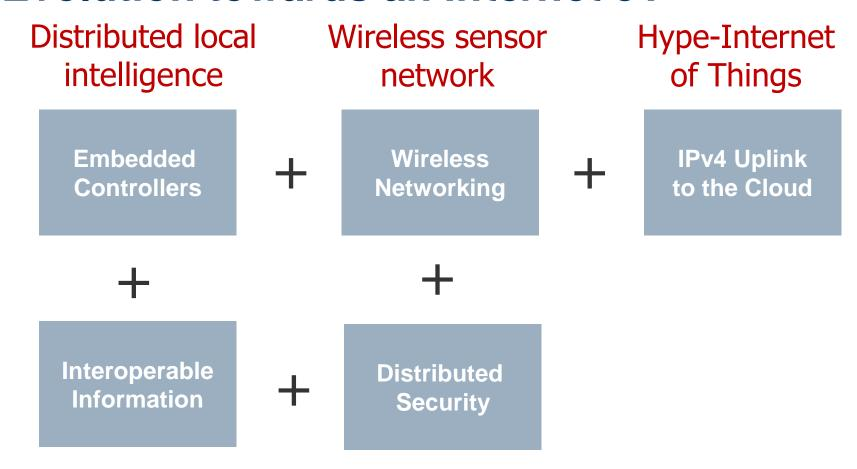
Hype-Internet of Things



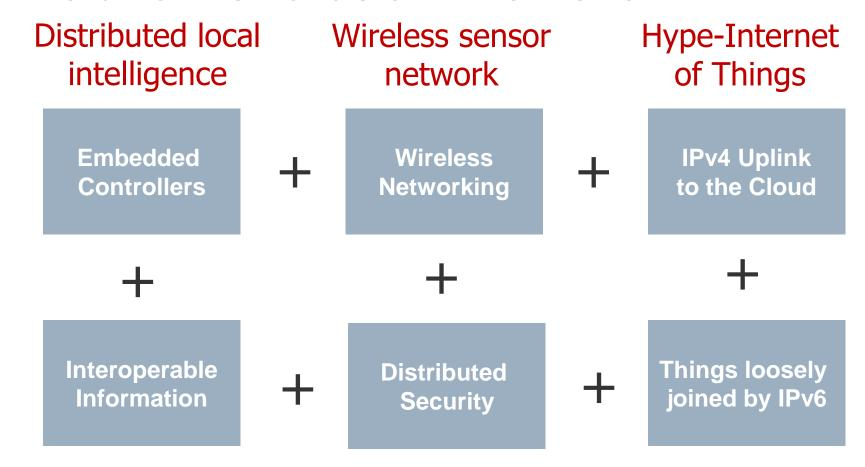


Interoperable Information

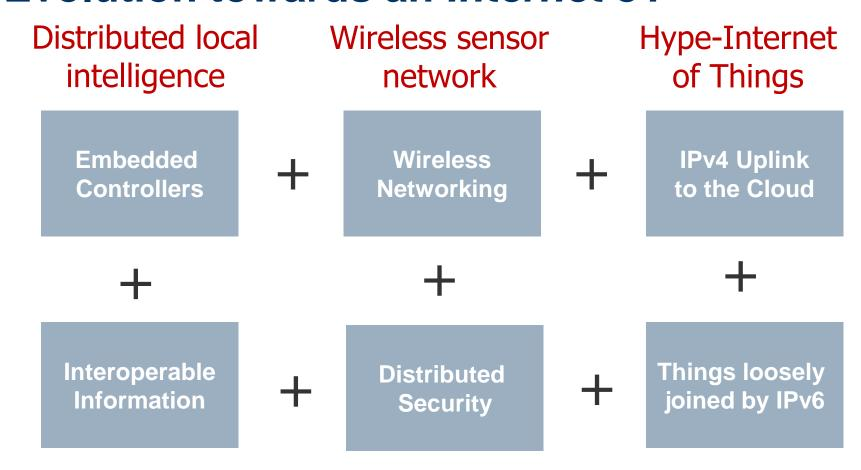












The Real Internet of Things (C. Bormann)



The many faces of the IoT

High-end IoT



Processor: GHz, 32/64 Bit

Memory: M/Gbytes

Energy: Watt

Network access: 5G, WLAN



The many faces of the IoT

High-end IoT




Processor: GHz, 32/64 Bit

Memory: M/Gbytes

Energy: Watt

Network access: 5G, WLAN

Low-end (or constrained) IoT



Processor: MHz, 8/16/32 Bit

Memory: kbytes

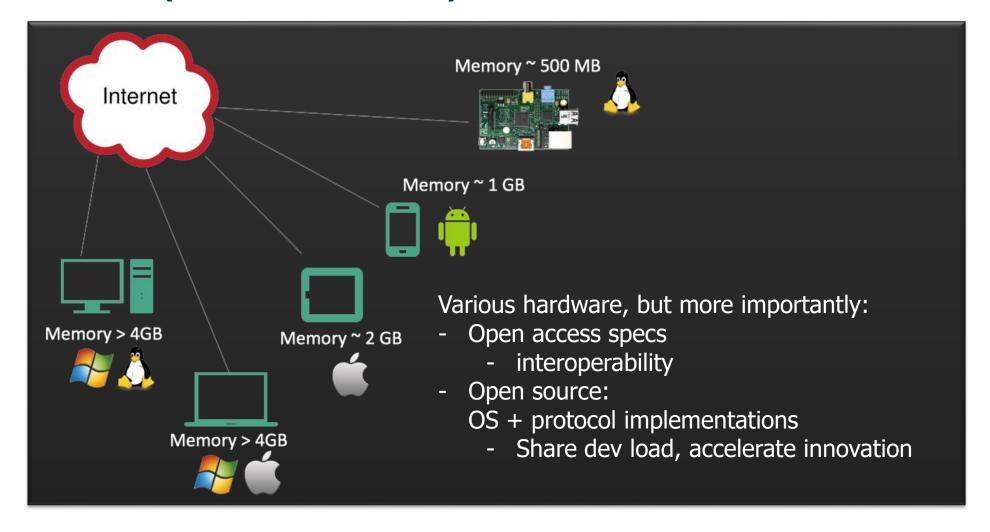
Energy: MWatt

Energy: MWatt

Network access: 802.15.4, BLE

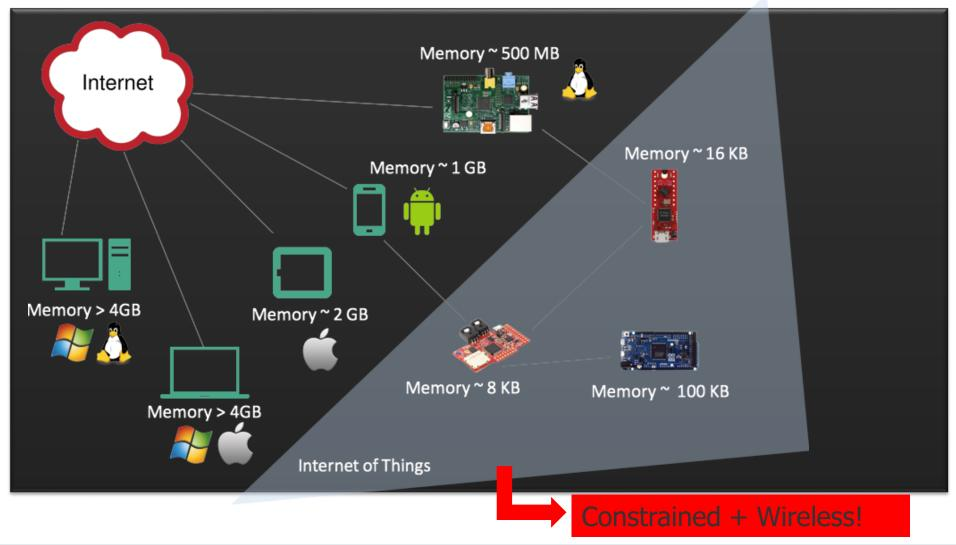


The Internet (as we know it)



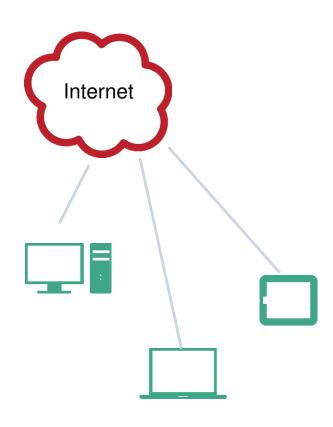


The Internet of Things (IoT)



IoT Devices:

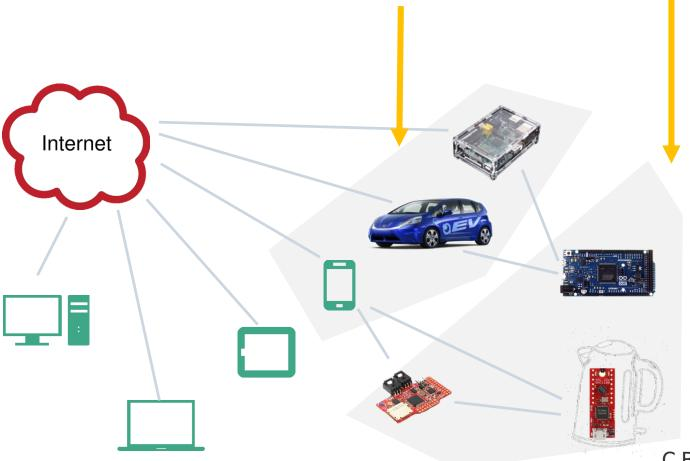




IoT Devices:

High-end vs Low-end

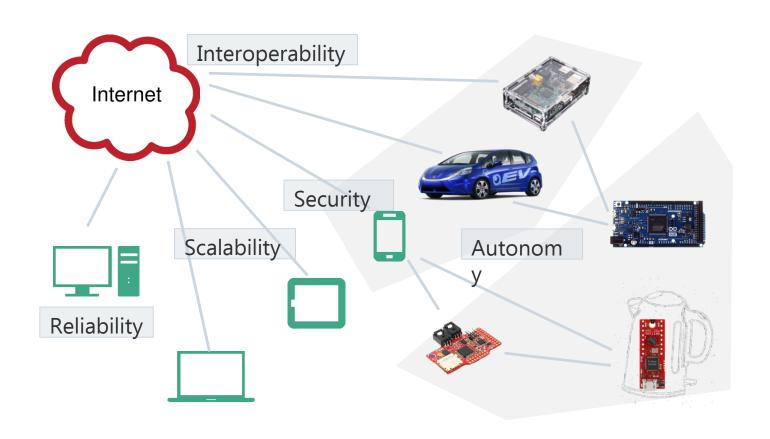




C.Bormann et al. "RFC 7228: Terminology for Constrained-Node Networks," IETF, May 2014.

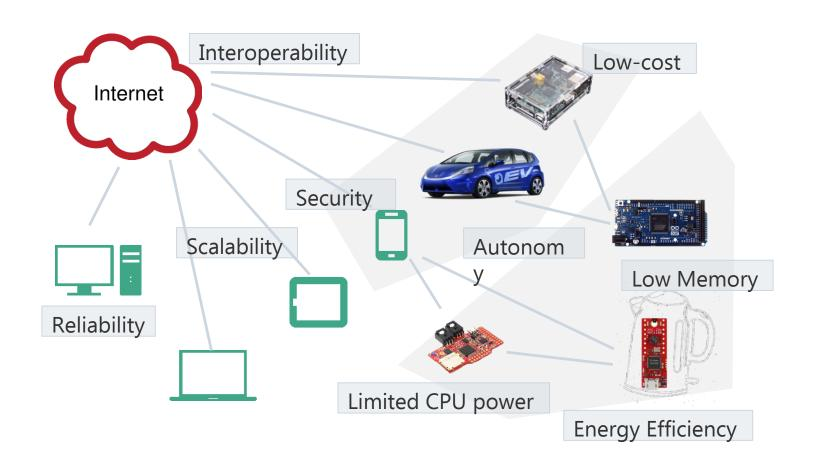
IoT Requirements





IoT Requirements: Constraints





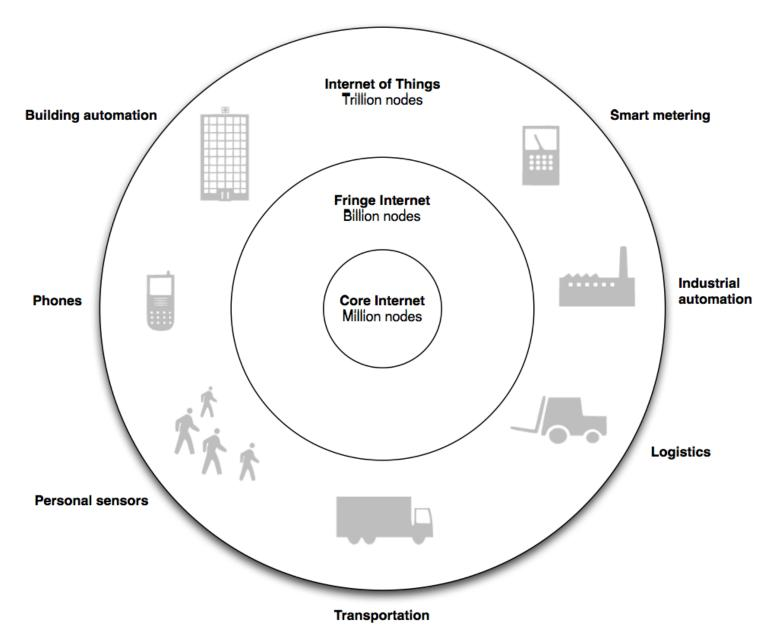


IoT Key Challenges

Five key areas according to ISOC:

- 1. Security
- 2. Privacy
- 3. Interoperability and standards
- 4. Legal, regulatory, and rights
- 5. Emerging economies and development







The IoT is Very Heterogeneous

Various boards

A zoo of components

Broad range of radios

Different Link-layers

Competing network layers

Diverging interests and technologies

A lot of experimentation ...





IoT Applications

Facility, Building and Home Automation

SmartCities & SmartGrids

Personal Sports & Entertainment

Healthcare and Wellbeing

Asset Management

Advanced Metering Infrastructures

Environmental Monitoring


Security and Safety

Industrial Automation



IoT Use Cases









Industry 4.0



Micro Satellites



IoT Use Cases





Use Case Safety Monitoring

Workers in industrial process plants

- Perform maintenance in safety-critical environments
- Dangerous events may occur at any time
 - exposure to toxic/combustible gases
 - oxygen depletion in confined spaces
 - gas leaks/sudden outbursts of fire
- Continuous recording of sensor data required





Technical Setting



Body sensors

-loT controller

Protocols

- Alarm
- -Mission log
- Configuration
- Management

Communication via border gateway to cloud

- Mobility
- Intermittent connectivity



Agenda

- The Internet of Things
- IoT on Wireless Link Layers
 - Excursion to the World of Wireless
 - Low Power Lossy Links
- Pin the Internet of Things




Mobile Wireless Networks

Two scenarios:

- Mobile users with roaming infrastructure
 → Mobile IP(v6)
- 2. Spontaneous networks of (autonomous) edge devices
 - → the IoT scenario

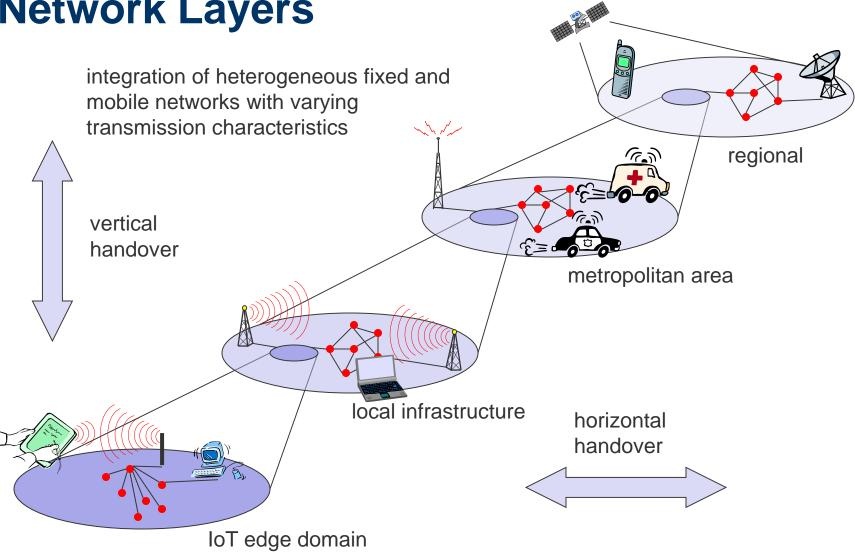
THE HISTORY OF WIRELESS



LONDON 1783: THE FIRST PROTOTYPE OF THE WIRELESS GALLOWS

The Global View: Overlay Network Layers







Mobile Ad Hoc Networks

Formed by wireless hosts which may be mobile Without (necessarily) using a pre-existing infrastructure Routes between nodes may potentially contain multiple hops Motivations:

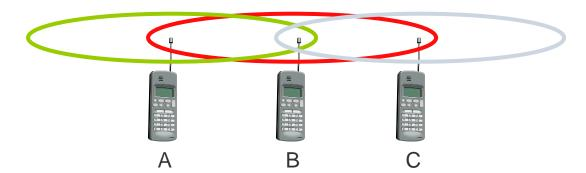
- Ease of deployment, low costs
- Speed of deployment
- Decreased dependence on infrastructure



Hidden and exposed terminals

Hidden terminals

- A sends to B, C cannot receive A
- C wants to send to B, C senses a "free" medium (CS fails)
- collision at B, A cannot receive the collision (CD fails)
- A is "hidden" for C



Exposed terminals

- B sends to A, C wants to send to another terminal (not A or B)
- C has to wait, CS signals a medium in use
- but A is outside the radio range of C, therefore waiting is not necessary

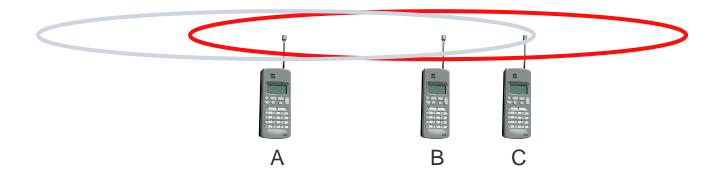
C is "exposed" to B



Near and far terminals

Terminals A and B send, C receives

- signal strength decreases proportional to the square of the distance
- the signal of terminal B therefore drowns out A's signal
- C cannot receive A



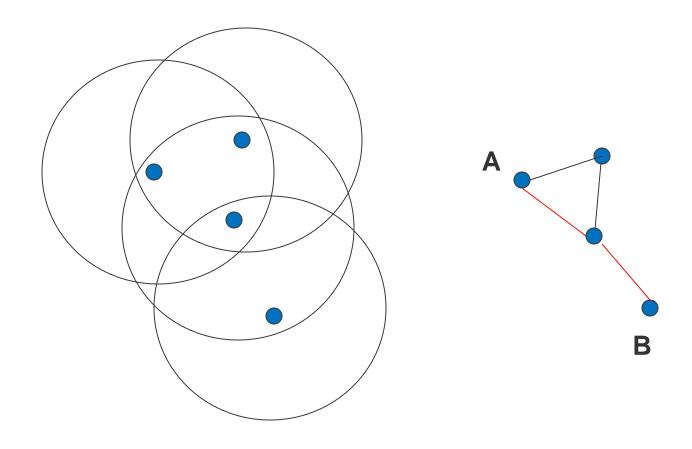
If C for example was an arbiter for sending rights, terminal B would drown out terminal A already on the physical layer

Also severe problem for CDMA-networks - precise power control needed!



Multi-hop Topologies

May need to traverse multiple wireless links to reach a destination





Two Solution Spaces

IP on the single link

- -Single-hop solution
- Adaptation to constraints

IP for multi-hop traversal

- -Routing protocol
- Changing topologies due to link degradation and mobility



Low Power Lossy Wireless

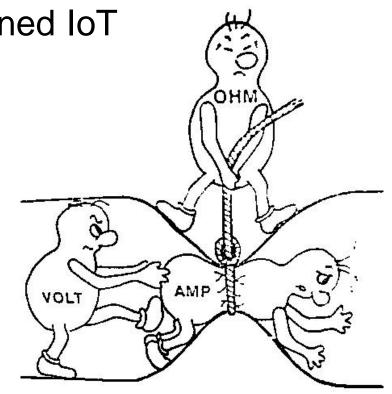
Default networking for the constrained IoT

Typically battery operated

Key problem: energy consumption

Low power leads to loss

Transmission capabilities are weak





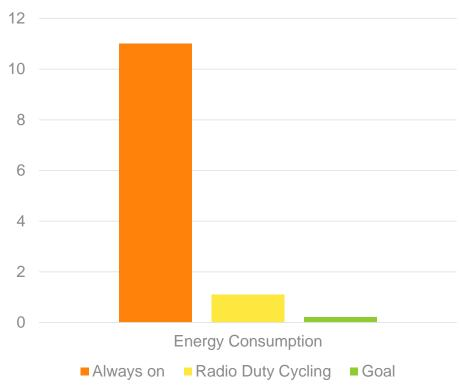
How to Reduce the Radio Energy Consumption?





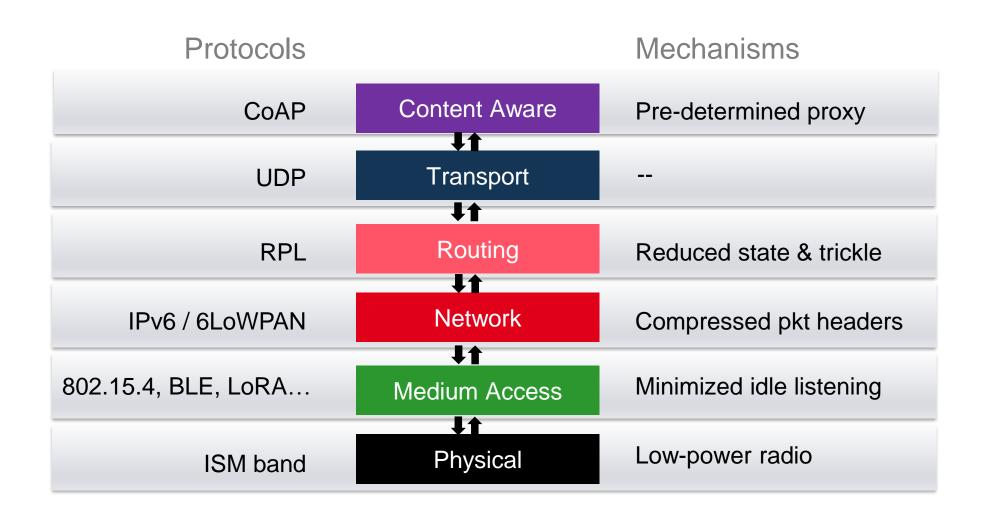
How to Reduce the Radio Energy Consumption?







Energy Savings along the IoT Protocol Stack





Link Layer Aspects

Inherently unreliable due to wireless medium

Small frame size: ~100 Bytes

Low bandwidth: ~100 kbit/s

Topologies include star and mesh

Networks are ad hoc & devices have limited accessibility

Typical radios

- Short range: IEEE 802.15.4, Bluetooth Low Energy (BLE)

Long range: NB-IoT, LoRA, Sigfox (proprietary)



IEEE 802.15.4

Common low-power radio

- Lower layer of Zigbee and (some) Xbee
- IP convergence layer: 6LoWPAN

Characteristics of 802.15.4:

- Frequencies: 868 MHz, 915 MHz, 2.4 GHz
- 16-bit short or IEEE 64-bit extended MAC addresses
- Entire 802.15.4 frame size is 127 bytes, 25 bytes frame overhead
- Bandwidth ranges from 20 to 250 kbit/s
- Outreach ranges from 1 to 100 m
- -802.15.4 subnets may utilize multiple radio hops



LoRa

Long range radio communication technology

-typical transmission range 5 - 15 km

Frequency (ISM) band depends on region

Duty cycle of 1% / channel

Modulation robust and configurable

-adjusts Range, Time on Air, energy consumption

Semi-proprietary technology by SEMTECH

-LoRa Alliance with ~ 200 members



Three LoRa Device Classes

Class A

Only receive after send

Very low power consumption

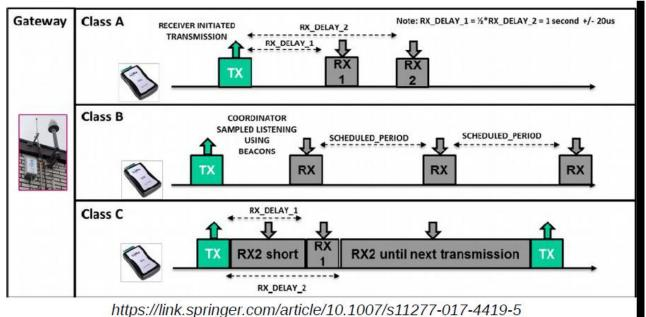
Class B

Receive windows scheduled

Class C

Always listen

Highest power consumption





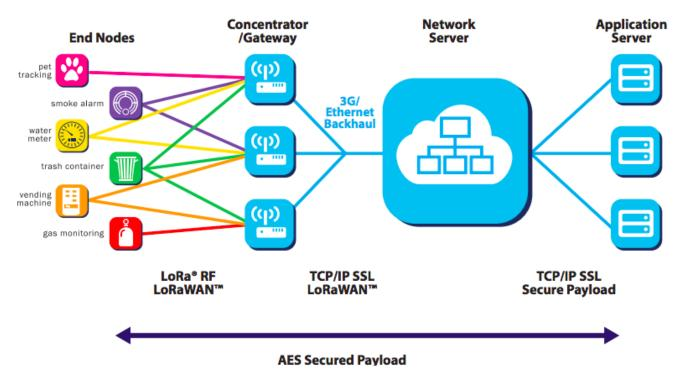
LoRa: IP-Embedding by LoRaWAN

End nodes: Transmit to Gateways

Gateways: Transparently relay (tunnel)

Network Server: De-duplicates and routes to application

Application: Holds security association



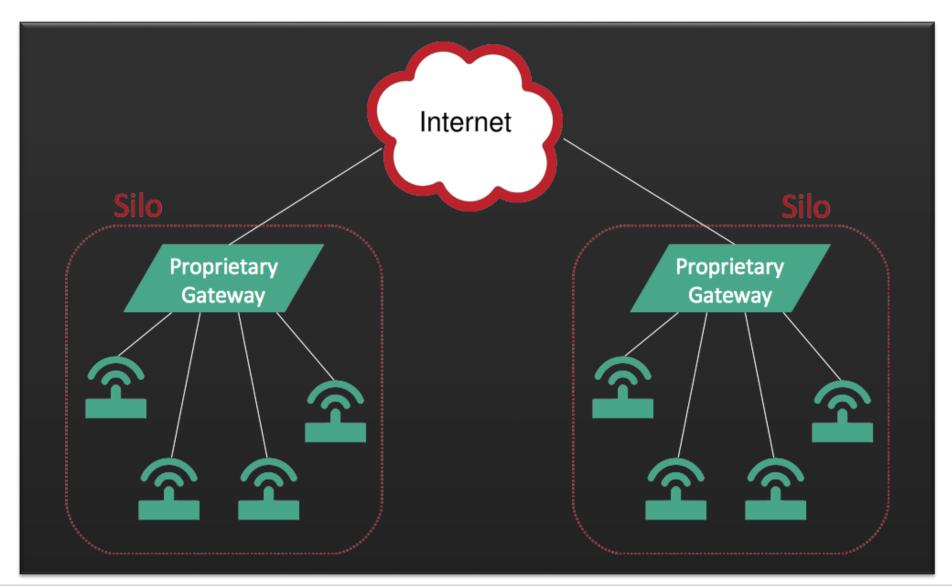


Agenda

- The Internet of Things
- (b) IoT on Wireless Link Layers
- P IP in the Internet of Things
 - Architectural Challenges
 - 6LoWPAN Adaptation Layer
 - Application-Layer Protocols

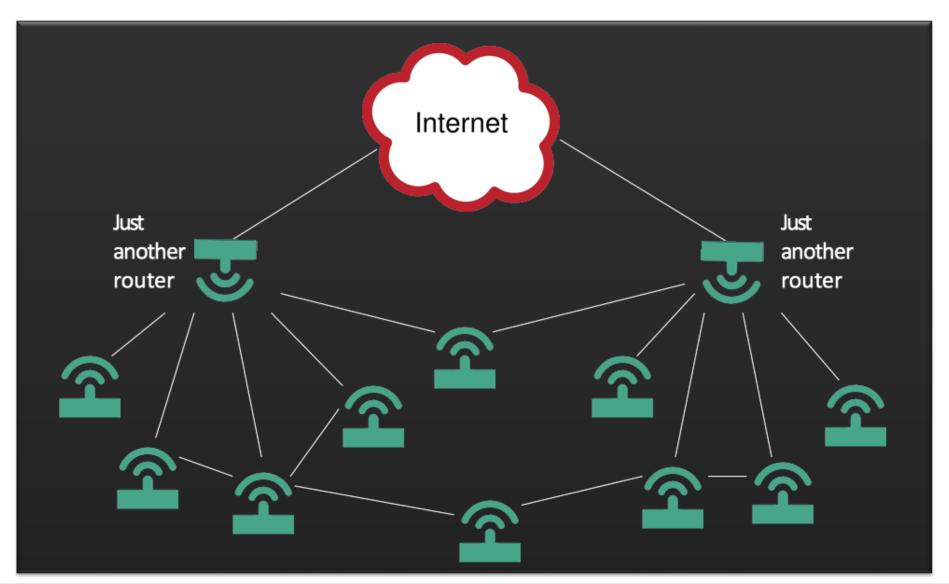
The IoT today looks mostly like this






The IoT we want looks more like that





The IoT we want is... the Internet!







The Difference

Network level interoperability

- End-to-end connectivity per default
- Device-to-device connectivity
 - => No more walls!

System level interoperability

- Efficient hardware-independent software
- No device lock-down

=> No more waste!



IP in the Internet of Things

100+ Billion microcontrollers exist worldwide (in contrast to several hundred million Internet devices)

- Rapid growths and demands for scalable connectivity
- Integrate into the global Internet with E2E data flows
- Interoperable, long-lived, reliable standards required: IP++

Link-layers are different

- All wireless, dedicated technologies

Constraint Communication: Low Power Lossy Networks (LLN)

- Measures of Bytes ... instead of Megabytes

Constraint Devices: Microcontrollers

- Measures of kHz and kByte
- Often on batteries





What is 6LoWPAN

IPv6 over Low-Power (⊃ Personal) wireless Area Networks

-Declare IPv6 a distinct network layer

A transparent way to integrate embedded devices into the global Internet

- -Global addressing
- -E2E transport between embedded and core devices

IPv6 adaptation to LLNs

- -Stateless and stateful header compression
- Optimized neighbor discovery
- Standard Socket API



Challenges of LoWPAN

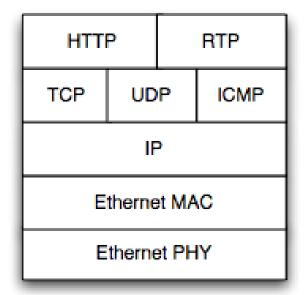
Impact Analysis	Addressing	Routing	Security	Network management
Low power (1-2 years lifetime on batteries)	Storage limitations, low overhead	Periodic sleep aware routing, low overhead	Simplicity (CPU usage), low overhead	Periodic sleep aware management, low overhead
Low cost (<\$10/unit)	Stateless address generation	Small or no routing tables	Ease of Use, simple bootstrapping	Space constraints
Low bandwidth (<300kbps)	Compressed addresses	Low routing overhead	Low packet overhead	Low network overhead
High density (<2-4? units/sq ft)	Large address space – IPv6	Scalable and routable to *a node*	Robust	Easy to use and scalable
IP network interaction	Address routable from IP world	Seamless IP routing	Work end to end from IP network	Compatible with SNMP, etc

Source: Kushalnagar/Montenegro@IETF62



Protocol Stack

TCP/IP Protocol Stack



6LoWPAN Protocol Stack

Application				
UDP	ICMP			
IPv6 with LoWPAN				
IEEE 802.15.4 MAC				
IEEE 802.15.4 PHY				

Source: Shelby & Bormann – 6LoWPAN, Wiley 2011

Prof. Dr. Thomas C. Schmidt

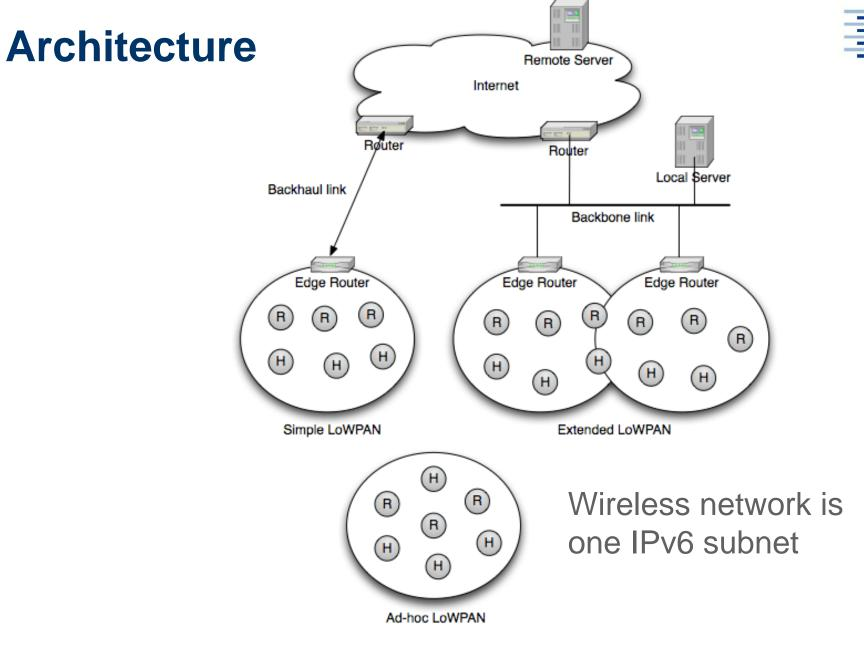
Application

Transport

Network

Data Link

Physical



Source: Shelby & Bormann – 6LoWPAN, Wiley 2011



Architecture

LoWPANs are stub networks Simple LoWPAN

-Single Edge Router

Extended LoWPAN

Multiple Edge Routers with common backbone link
 Ad-hoc LoWPAN

No route outside the LoWPAN
 Internet integration issues

- Maximum transmission unit
- Application protocols
- IPv4 interconnectivity
- Firewalls and NATs
- Security

IPv6	
Ethernet MAC	LoWPAN Adaptation IEEE 802.15.4 MAC
Ethernet PHY	IEEE 802.15.4 PHY

IPv6-LoWPAN Router Stack



Key Problems

Efficient use of available bits in a packet

- Frame: 127 bytes 25 bytes L2 header
- IPv6 header: 40 bytes, UDP header: 8 bytes

IPv6 MTU size ≥ 1280

- IP packets need transparent fragmentation on frames
- Lost fragments cause retransmission of entire packet

Wireless ad hoc networks can be multihop

- No direct router link ↔ Router Advertisement
- Multicast is only local ↔ Neighbor Discovery



Base Solution: RFC 4944

Makes 802.15.4 look like an IPv6 link:

Efficient encapsulation

- -Stateless IP/UDP header compression of intra-packet redundancy
- Unicast + Multicast address mapping

Adaptation layer for fragmentation (1280 MTU on ~100 bytes packets)

- -Fragmentation: Datagram tag + offset
- -No dedicated fragment recovery

Mesh forwarding

- -Link generated by "mesh-under" (L2) routing
- Identify originator and final destination



Adaptive Neighbor Discovery RFC 6775

Includes "route-over" (L3 routing)

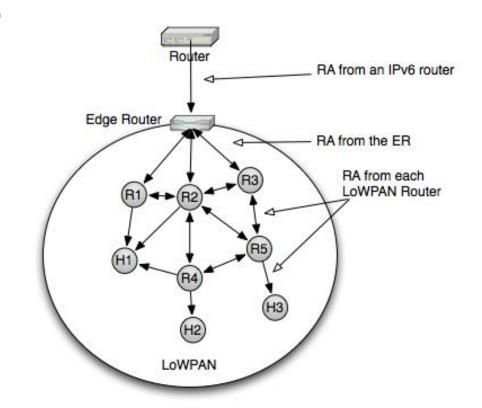
Multihop forwarding of Router Advertisements

(GW and prefix dissemination)

Address Registration and

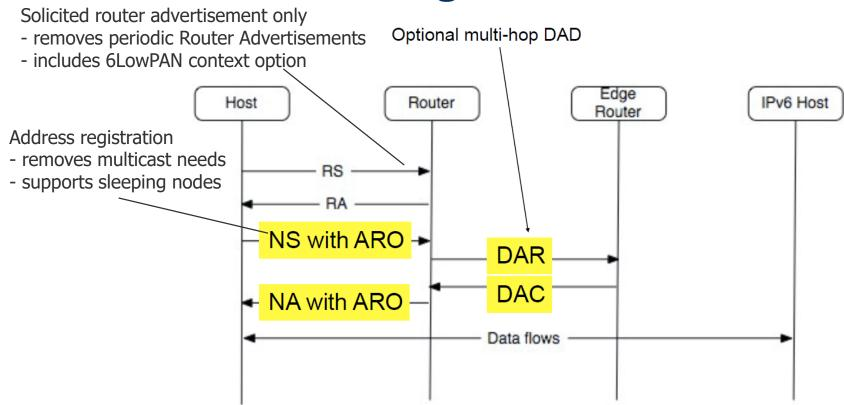
Confirmation at Router

Router keeps track of wireless nodes (incl. DAD)





Typical 6LowPAN-ND Exchange



Authoritative Border Router Option (ABRO) to distribute prefix and context across a route-over network



Improved Header Compression RFC 6282

Router Advertisements distribute a well-known area context

- -Common prefix LoWPAN is a flat network
- -6LoWPAN-HC header compression methods

No addresses – Interface Identifiers derived from MAC addresses

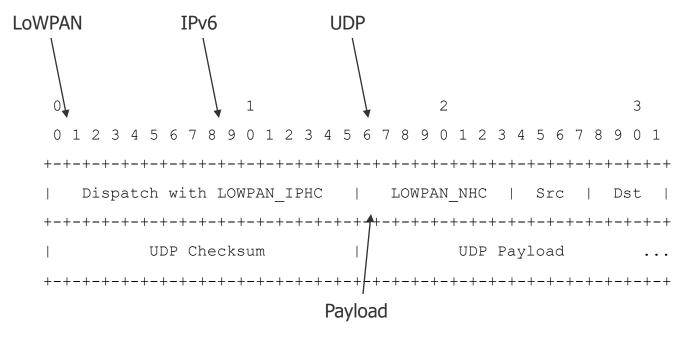
Optional unicast and multicast address fields (compressed)

Remaining IPv6 header fields compressed or elided

- Length derived from frame, ToS and Flow Label elided
 Stateless UDP header compression including short ports and selected checksum removal
 - -Length derived from frame length



LoWPAN UDP/IPv6 Headers




6 Bytes!

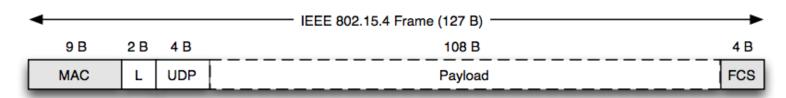


6LoWPAN Headers

Orthogonal header format for efficiency Stateless header compression



Full UDP/IPv6 (64-bit addressing)



Minimal UDP/6LoWPAN (16-bit addressing)

Source: Shelby & Bormann – 6LoWPAN, Wiley 2011



CoAP: Constrained Application Protocol

Constrained machine-to-machine Web protocol

Representational State Transfer (REST) architecture

Simple proxy and caching capabilities

Asynchronous transaction support

Low header overhead and parsing complexity

URI and content-type support

UDP binding (may use IPsec or DTLS)

Reliable unicast and best-effort multicast support

Built-in resource discovery



COAP Message Semantic

Four messages:

- Confirmable (CON)
- Non-Confirmable (NON)
- Acknowledgement (ACK)
- Un-processing (RST)

REST Request/Response piggybacked on CoAP Messages

Methods: Get, Put, Post, Delete

Application

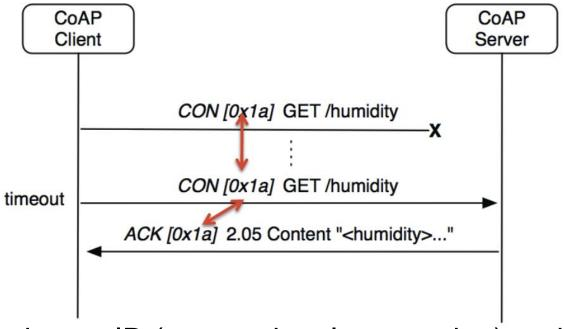
CoAP Request/Response

UDP

CoAP Messages



Message Transactions, Packet Loss



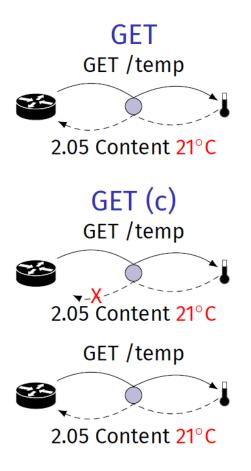
Each message carries an ID (transactional processing) and an optional token (for asynchronous matching)

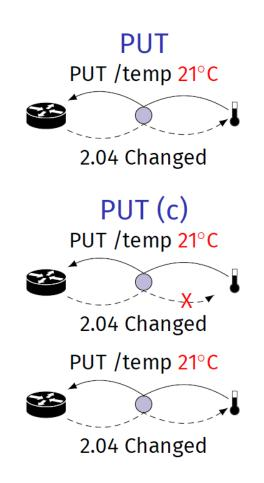
Stop and Wait approach

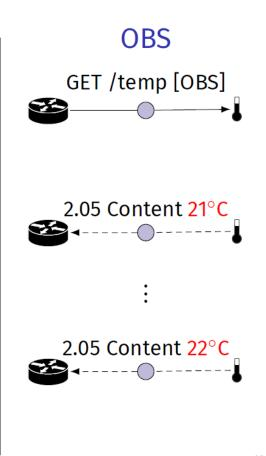
Repeat a request in case ACK (or RST) is not coming back



CoAP Operational Modes







16



MQTT: Message Queuing Telemetry Transport

Publish-subscribe protocol (IBM 1999)

Lightweight & simple on top of TCP/IP

MQTT-SN – UDP-based variant for the IoT

Publishers and subscribers exchange data via a Broker

Different quality levels:

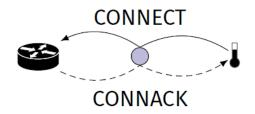
-Q0 - unreliable

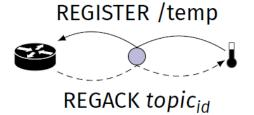
-Q1 - reliable (at least once)

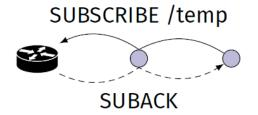
-Q2 - reliable (exactly once)

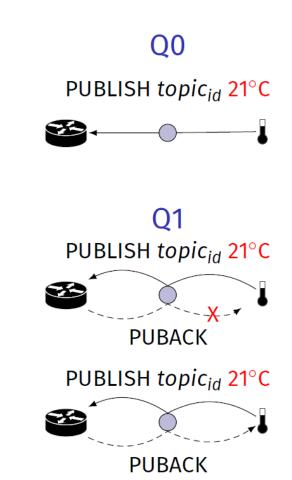


MQTT-SN Operational Modes





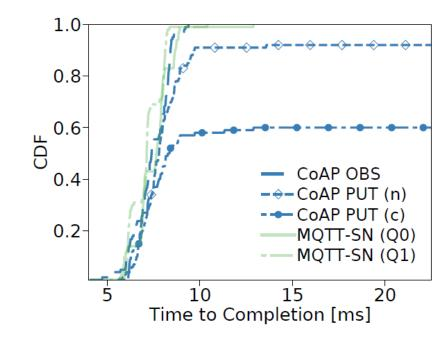




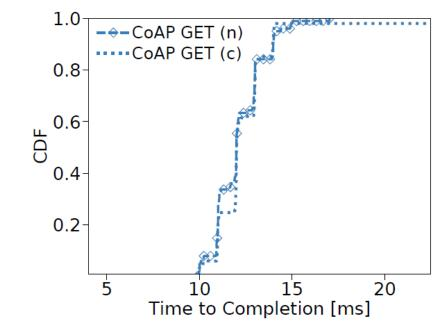




Time to content arrival for scheduled publishing every 50 ms



Push protocols



Pull protocols



Further Aspects & Activities

6LoWPAN on Blue Tooth Low Energy & Lora

Application Layer Encoding: CBOR

- RFC 7049 Concise Binary Object Representation
- Minimal code size, small message sizes
- Based on the JSON data model

Things Description: IoT Semantics

Widely implemented:











Bibliography

- 1. Internet Society: *The Internet of Things: An Overview,* White Paper, Oct. 2015 http://www.internetsociety.org/doc/iot-overview
- Zach Shelby, Carsten Bormann: 6LoWPAN: The Wireless Embedded Internet, Wiley & Sons, 2009.
- C. Gündogan, P. Kietzmann, M. Lenders, H. Petersen, T. Schmidt, M. Wählisch, *NDN, CoAP, and MQTT: A Comparative Measurement Study in the IoT*, Proc. of 5th ACM Conference on Information-Centric Networking (ICN), Sept. 2018.
- 4. Drafts, RFCs: tools.ietf.org, http://www.rfc-editor.org